



# Circular Head Council 2014 election report

# Table of contents

- Local Government Elections in Tasmania
- Report on the 2014 Circular Head Council Election
- List of Councillors following the 2014 elections
- Councillor results
- Mayor and Deputy Mayor results

### **Local Government Elections in Tasmania**

Tasmania's local government elections were held in September-October 2014. These were the first all-in, all-out elections conducted since the enactment on 20 June 2013 of the *Local Government Amendment (Elections) Act 2013* and the making of the *Local Government (Number of Councillors) Order 2013*, the *Local Government (Number of Councillors) Order 2014* and the *Local Government (Elections) Order 2013*.

The effect of these was to defer the elections, originally scheduled for 2013, until 2014 when all councillors and aldermen, and mayors and deputy mayors, would be elected for a four year term ending in 2018. The terms of office of councillors elected in both 2009 and 2011 ended in 2014.

There was also a reduction in the number of councillors or aldermen to be elected to nine councils in 2014 (see statewide *Local government election report 2014* for further details).

The Tasmanian Electoral Commission (TEC) supervises the conduct of elections in accordance with the *Local Government Act 1993*. Elections by postal ballot have been held approximately biennially since 1994, with the next quadrennial elections due in October 2018.

Candidate information booklets and complete election results for the state are available from the TEC and are posted on the TEC website www.tec.tas.gov.au.

### 2014 Election timetable

Notice of election published

Nominations opened

Electoral rolls closed

Nominations closed

Nominations closed

Saturday 13 September

9am Monday 15 September

6 pm Thursday 18 September

12 noon Monday 29 September

Nominations announced

12 noon Tuesday 30 September

Ballot material received by electors 14–17 October Polling period 14–28 October

Close of poll 10 am Tuesday 28 October

### Casual vacancies for councillor/alderman

Casual vacancies are filled by recount where possible, unless the vacancy occurs within 6 months of a forthcoming election. Only unelected candidates from the relevant election may contest a recount. If a recount is not possible, a by-election is held. A candidate elected at a recount or by-election serves until the next council election.

### Elector polls

A council may hold an elector poll on any issue it determines. It may also be required to hold an elector poll following petitions from electors in accordance with Part 6 of the Act. A council is not bound by the result of an elector poll.

### **Electoral system**

Voting in Tasmanian local government elections is not compulsory.

Elections for councillor positions are conducted using a system modelled on the Hare-Clark method of proportional representation used in Tasmanian House of Assembly elections.

Mayoral and deputy mayoral elections use a preferential system similar to that used for Tasmanian Legislative Council and federal House of Representatives elections.

Julian Type ELECTORAL COMMISSIONER May 2015

# Report on the 2014 Circular Head Council Election

Elections were held for the positions of Mayor, Deputy Mayor and 9 Councillors, all for 4 year terms.

5 527 Circular Head electors were enrolled for the 2014 elections, comprising 5 401 (97.72%) from the State House of Assembly roll and 126 (2.28%) from the General Manager's roll.

65.68% of Circular Head electors returned their ballot papers in comparison with 54.58% statewide.

## **Circular Head Councillors following the 2014 elections**

### Mayor

QUILLIAM, Daryl

### **Deputy Mayor**

BISHOP, Jan

### 9 Councillors

QUILLIAM, Daryl

KAY, Betty

OLDAKER, John Henry

BERECHREE, Norman

BISHOP, Jan

HARDY, Rodney (Rod)

POPOWSKI, Ashley

POPOWSKI, Nakore

SPINKS, Trevor

# 2014 LOCAL GOVERNMENT ELECTIONS

# The candidates

Circular Head Council		enrolment 5 527
Councillor	15 candidates (9 to be elected)	
BERECHREE, Norman *		Hellyer
BISHOP, Jan *^		Irishtown
GREY, Heather		Marrawah
HARDY, Rodney (Rod) *^		Stanley
HEALD, Tracey Lee		Irishtown
KAY, Betty *^		Scotchtown
McNEIL, Peter		Roger River
O'HALLORAN, Rodney		Irishtown
OLDAKER, John Henry *^		Redpa
PILKINGTON, Stephen		Redpa
POPOWSKI, Ashley *^		Smithton
POPOWSKI, Nakore *		Smithton
QUILLIAM, Daryl *^		Smithton
SPINKS, Trevor *^		Smithton
WOODWARD, David (Woody) ^		Smithton
Mayor	3 candidates	
KAY, Betty		Scotchtown
OLDAKER, John Henry		Redpa
QUILLIAM, Daryl *^		Smithton
Deputy Mayor	5 candidates	
BISHOP, Jan *		Irishtown
HARDY, Rodney (Rod)		Stanley
POPOWSKI, Ashley		Smithton
SPINKS, Trevor		Smithton
WOODWARD, David (Woody)		Smithton

<sup>\*</sup> denotes elected candidate
^ denotes seeking re-election

# **Circular Head Council - 2014 Councillor election**

Polling closed at 10am 28 October 2014 Number to be elected: 9 Returning Officer: Ngaire Edwards Electors enrolled: 5 527 Declarations returned: 3 630 Response rate: 65.68%

Declarations rejected: 71
Declarations admitted: 3 559
Rejection rate: 1.96%

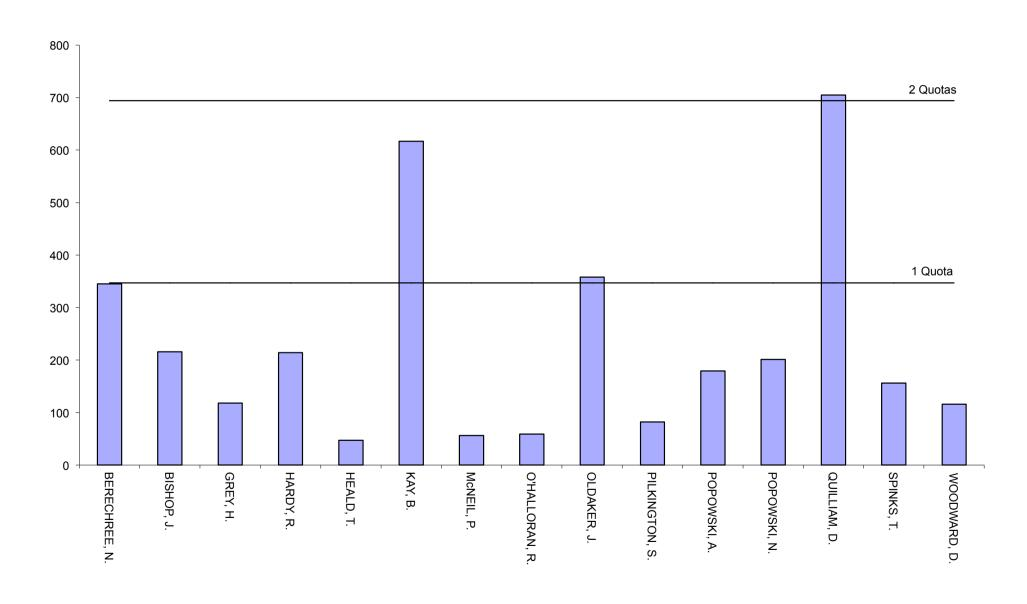
Count	BERECHREE, N.	BISHOP, J.	GREY, H.	HARDY, R.	HEALD, T.	KAY, B.	McNEIL, P.	O'HALLORAN, R.	OLDAKER, J.	PILKINGTON, S.	POPOWSKI, A.	POPOWSKI, N.
1	345.00	216.00	118.00	214.00	47.00	617.00	56.00	59.00	358.00	82.00	179.00	201.00
2	22.85	75.15	21.83	18.78	3.04		3.04	7.10		6.09	46.71	15.74
	367.85	291.15	139.83	232.78	50.04	617.00	59.04	66.10	358.00	88.09	225.71	216.74
3		47.69	13.12	61.70	10.06	- 270.00	7.87	10.94		8.31	32.38	23.19
	367.85	338.84	152.95	294.48	60.10	347.00	66.91	77.04	358.00	96.40	258.09	239.93
4		3.77	0.98	0.49	0.12		0.39	0.36	- 11.00	0.61	1.47	0.52
	367.85	342.61	153.93	294.97	60.22	347.00	67.30	77.40	347.00	97.01	259.56	240.45
5	- 20.85	5.55	1.38	0.46	0.00		0.46	0.92		0.92	1.38	4.16
	347.00	348.16	155.31	295.43	60.22	347.00	67.76	78.32	347.00	97.93	260.94	244.61
6		- 1.16	0.09	0.00	0.19		0.00	0.00		0.19	0.38	0.00
	347.00	347.00	155.40	295.43	60.41	347.00	67.76	78.32	347.00	98.12	261.32	244.61
7 to 11			8.34	12.00	- 60.41		1.03	5.21		2.00	2.88	12.25
	347.00	347.00	163.74	307.43	0.00	347.00	68.79	83.53	347.00	100.12	264.20	256.86
12 to 16			10.46	7.21			- 68.79	2.46		7.06	9.64	9.46
	347.00	347.00	174.20	314.64		347.00	0.00	85.99	347.00	107.18	273.84	266.32
17 to 21			12.44	13.82				- 85.99		9.25	12.45	16.60
	347.00	347.00	186.64	328.46		347.00		0.00	347.00	116.43	286.29	282.92
22 to 27			20.28	12.84						- 116.43	23.26	21.31
	347.00	347.00	206.92	341.30		347.00			347.00	0.00	309.55	304.23
28			- 162.00	22.00						_	40.00	40.00
	347.00	347.00	44.92	363.30		347.00		Ī	347.00		349.55	344.23
29			- 23.85									8.12
	347.00	347.00	21.07	363.30		347.00		Ī	347.00		349.55	352.35

Ballot paper adjustment: 2 Total ballot papers: 3 557 Formal Votes: 3 469 Informal ballot papers: 88 Informality rate: 2.47%

Quota = 347

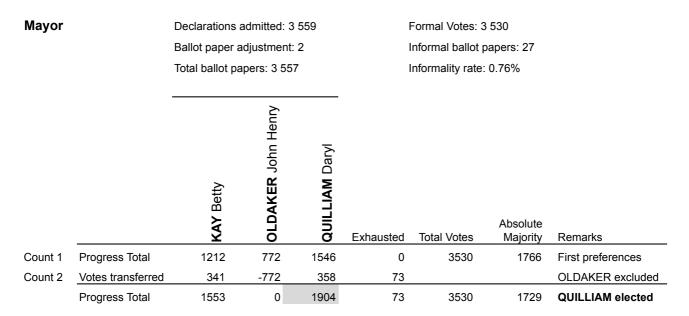
QUILLIAM, D.	SPINKS, T.	WOODWARD, D.	Votes Exhausted	Loss (Gain) by Fraction	Total Votes	Remarks
705.00	156.00	116.00		0.00	3469.00	QUILLIAM, D. elected 1, KAY, B. elected 2, OLDAKER, J. elected 3
- 358.00	90.38	47.22		0.07		QUILLIAM, D.'s surplus distributed
347.00	246.38	163.22	•	0.07	3469.00	BERECHREE, N. elected 4
	23.63	31.06		0.05		KAY, B.'s surplus distributed
347.00	270.01	194.28	•	0.12	3469.00	
	0.95	1.29		0.05		OLDAKER, J.'s surplus distributed
347.00	270.96	195.57	•	0.17	3469.00	
	3.24	2.31		0.07		BERECHREE, N.'s surplus distributed
347.00	274.20	197.88	•	0.24	3469.00	BISHOP, J. elected 5
	0.09	0.19		0.03		BISHOP, J.'s surplus distributed
347.00	274.29	198.07	•	0.27	3469.00	
	8.84	7.81		0.05		HEALD, T. excluded
347.00	283.13	205.88	•	0.32	3469.00	
	11.53	10.91		0.06		McNEIL, P. excluded
347.00	294.66	216.79	•	0.38	3469.00	
	9.30	12.12		0.01		O'HALLORAN, R. excluded
347.00	303.96	228.91	•	0.39	3469.00	
	10.53	28.17		0.04		PILKINGTON, S. excluded
347.00	314.49	257.08		0.43	3469.00	
	28.00	32.00		0.00		GREY, H. part excluded
347.00	342.49	289.08		0.43	3469.00	HARDY, R. elected 6, POPOWSKI, A. elected 7
	9.64	5.58	0.50	0.01		GREY, H. part excluded
347.00	352.13	294.66	0.50	0.44	3469.00	POPOWSKI, N. elected 8, SPINKS, T. elected 9

# 2014 Circular Head Councillor election - first preferences

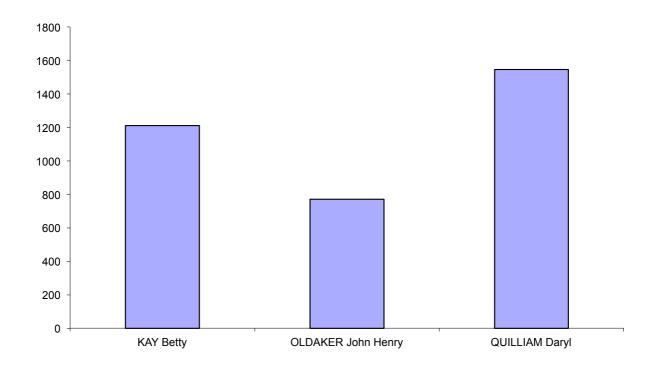


### **Circular Head Council**

Polling closed at 10am 28 October 2014 Returning Officer: Ngaire Edwards



2014 Circular Head Mayor election - first preferences



### **Circular Head Council**

Polling closed at 10am 28 October 2014 Returning Officer: Ngaire Edwards

**Deputy Mayor** 

Declarations admitted: 3 559 Ballot paper adjustment: 2 Total ballot papers: 3 557 Formal Votes: 3 531 Informal ballot papers: 26 Informality rate: 0.73%

		<b>ВІЅНОР</b> Jan	HARDY Rodney (Rod)	POPOWSKI Ashley	SPINKS Trevor	WOODWARD David (Woody)	Exhausted	Total Votes	Absolute Majority	Remarks
Count 1	Progress Total	991	532	665	765	578	0	3531	1766	First preferences
Count 2	Votes transferred	127	-532	124	87	92	102			HARDY excluded
	Progress Total	1118	0	789	852	670	102	3531	1715	
Count 3	Votes transferred	202	_	238	173	-670	57			WOODWARD excluded
	Progress Total	1320		1027	1025	0	159	3531	1687	
Count 4	Votes transferred	481	_	453	-1025	_	91			SPINKS excluded
	Progress Total	1801		1480	0		250	3531	1641	BISHOP elected

### 2014 Circular Head Deputy Mayor election - first preferences

